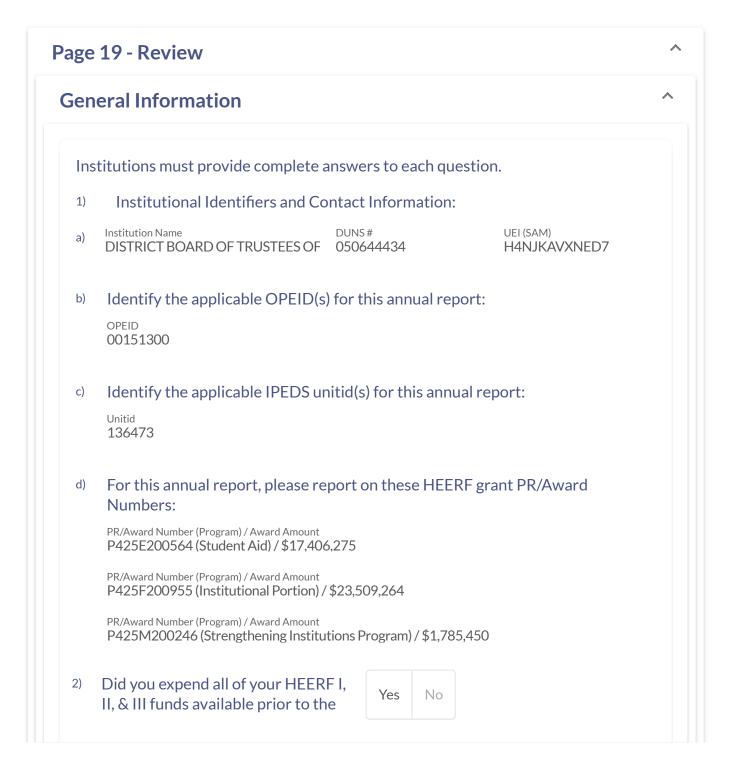


ESF / ESF Reporting / HEER - 050644434 - Year Three - Page 19 - Review

HEER In Progress

Recipient Reporting Data Collection - Year Three

Last Modified: ddouma@pensacolastate.edu - 5/25/2023, 5:28:43 PM



end of the reporting period, making

this your final annual report? If your institution did not expend all available HEERF grant funds by the end of the reporting period, and will not have any HEERF expenditures to report after the current reporting period, please respond "YES" indicating that this will be your final annual report.

Websites

^

- 3) Reporting on institution websites:
 - a) HEERF quarterly reporting webpage URL:

Quarterly Reporting URL https://www.pensacolastate.edu/cares/

b) Student and Institutional Portion Reporting: Provide all active website URLs posted by your campus, or by the institution on behalf of your campus(es), as required by the public posting requirement from the May 13, 2021 notice in the Federal Register² for the student and institutional portion including any active URLs that provide archived information.³
Student and Institutional Portion URL https://www.pensacolastate.edu/cares/

²See https://www.federalregister.gov/d/2021-10196

³Include active landing/portal page(s) for quarterly reporting webpage(s). In addition, report any active quarterly reporting webpage(s) not referenced or linked from landing or portal pages including those that were published prior to quarterly reporting guidance

(https://www2.ed.gov/about/offices/list/ope/heerfquarterlyreport2022.pdf)

How Aid Helped



- 4) How has HEERF helped your institution and your students?
 - a) HEERF enabled my institution to continue offering planned programs (i.e., programs of study listed in our course catalog) that were at risk of discontinuation due to pandemic-related factors

Strongly disagree	Disagree	Neutral	Agree	Strongly agree	N/A	Unable to Determine
-------------------	----------	---------	-------	----------------	-----	---------------------

b) HEERF enabled my institution to keep student net prices similar to prepandemic levels

Strongly disagree Disagree Neutral Agree Strongly agree N/A Unable to Determine

Net price refers to costs covered by students and their families and is calculated by adding tuition, fees, books, supplies, and living costs and subtracting grant and/or scholarship aid (e.g., Pell grants, school-based grants, merit scholarships)

 HEERF enabled my institution to keep students enrolled by providing them with electronic devices and Internet access

Strongly disagree	Disagree	Neutral	Agree	Strongly agree	N/A	Unable to Determine
-------------------	----------	---------	-------	----------------	-----	---------------------

d) HEERF enabled my institution to keep students enrolled who were at risk of dropping out due to pandemic-related factors by providing direct financial support to students

Strongly disagree	Disagree	Neutral	Agree	Strongly agree	N/A	Unable to Determine
-------------------	----------	---------	-------	----------------	-----	---------------------

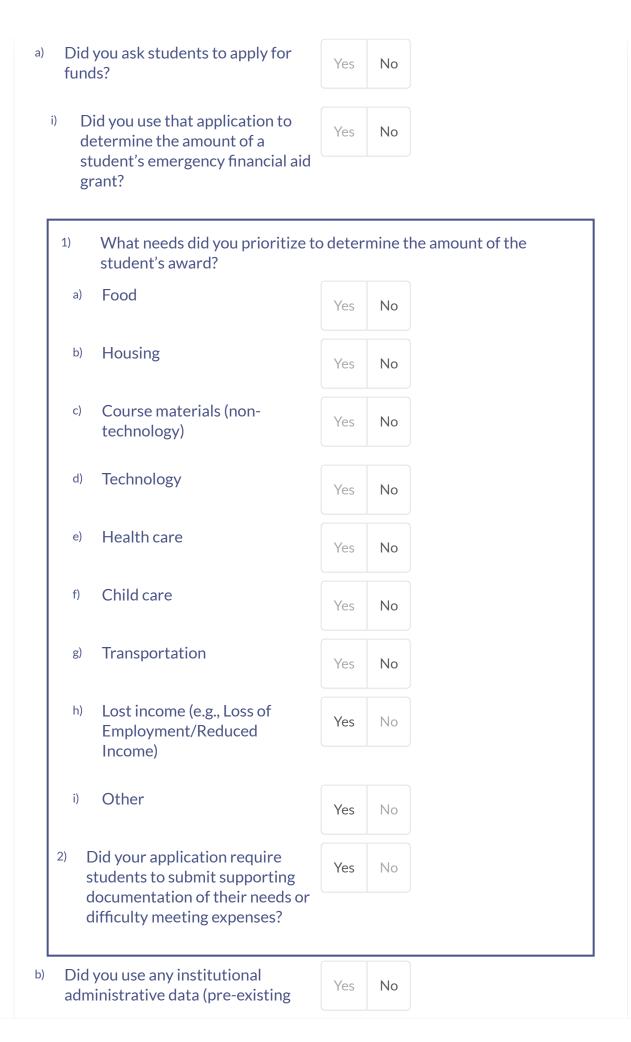
e) HEERF enabled my institution to keep faculty, staff, employees, and contractors at full salary levels who were at risk of unemployment due to pandemic-related factors

Strongly disagree	Disagree	Neutral	Agree	Strongly agree	N/A	Unable to Determine

f) HEERF enabled my institution to purchase COVID tests, health screening, and the healthcare needed to help students and faculty

Aid Determination

How did your institution determine which students received emergency financial aid grants to students and how much each student would receive? Please indicate if any of the following strategies were used at least once during the reporting period



data that did not come from a HEERF-specific application form) in determining the amount of funds awarded to students?

	Which of these student factors of determination process?	ala you	ı priori	tize in the grant
1)	Enrollment intensity (i.e., full- time/part-time status, number of credits the student is taking,	Yes	No	
	etc.)			
2)	Location (i.e., branch campus)	Yes	No	
3)	Pell Grant eligibility	Yes	No	
4)	FAFSA data elements	Yes	No	
5)	On-campus/distance education status	Yes	No	
6)	On-campus/off-campus living arrangements	Yes	No	
7)	Academic level	Yes	No	
8)	Other	Yes	No	
met	your institution use a specific hodology to calculate award	Yes	No	
flow	ounts that is captured in a vchart, set of equations, a nula, or other documentation?			

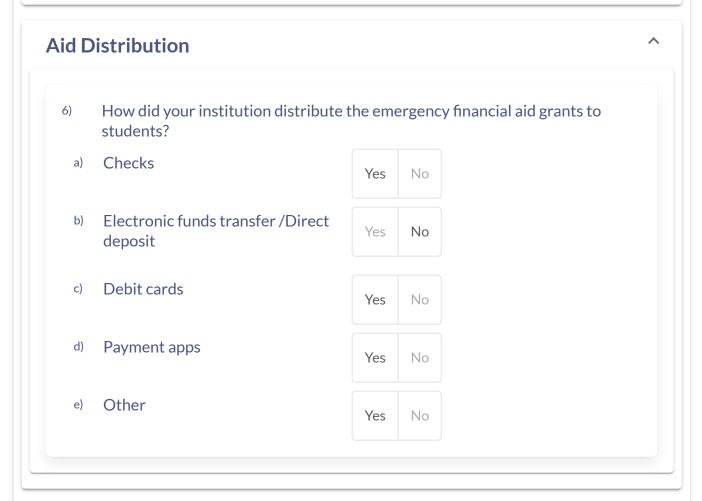
The grantee has uploaded 3 file(s) in response to this question.

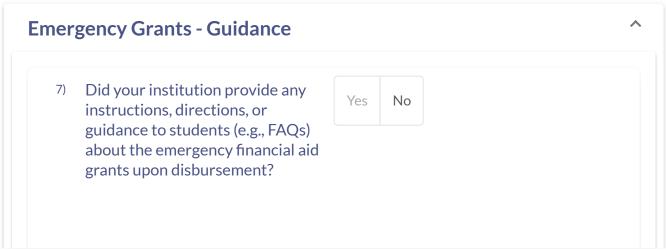
Size

Last Modified

File Name

cares act 3 award rubric ged students.pdf	11.0 KB	3/17/2023, 8:46:03 AM
cares act 3 award rubric- college credit.pdf	11.1 KB	3/17/2023, 8:46:03 AM
cares act 3 award rubric_spring.pdf	5.0 KB	3/17/2023, 8:55:38 AM





Upload PDF/MS Word document instructions, directions, or guidance. Include screenshots of relevant websites

The grantee has uploaded 3 file(s) in response to this question.

File Name	Size	Last Modified
cares fall non tuition email.pdf	106.8 KB	3/17/2023, 8:56:24 AM
cares fall tuition e-mail.pdf	148.9 KB	3/17/2023, 8:56:19 AM
cares_spring email.pdf	149.4 KB	3/17/2023, 8:56:19 AM

Emergency Grants - Counts, Student, and Institution Funds

- ^
- What percentage of students received emergency grants and how much did students receive in emergency grants by fund type and student type?

 Note: Institutions must provide complete answers to each question.
- a) Complete the following table:

When IPEDS definitions apply (categories labeled with "(IPEDS categories)" in the form), use the same category for each student that is used to report to IPEDS. For the second and third annual HEERF reports (reporting on calendar years 2021 and 2022 in early 2022 and early 2023 respectively), if a student is not reported to IPEDS, for example because they are not enrolled for credit in courses that could lead to an award, then report that student under "Students not categorized in IPEDS." In the fourth, and fifth annual HEERF reports "Students not categorized in IPEDS" will no longer be an option in the form and institutions will need to track all of their students (regardless of if they would be included in IPEDS enrollment counts) and categorize them using the IPEDS classification methodology

Emergency Financial Aid Grants Awarded to Students: Report only disbursements related to Emergency Financial Aid Grants including using those grants to satisfy outstanding accounts. Any disbursements unrelated to Emergency Financial Aid Grants should not be included in the reported expenditures

	Undergraduate ₆ full-time ₈ Pell grant recipients ₉	Undergraduate ₆ full-time ₈ Non- Pell grant recipients ₁₀	Undergraduate ₆ part-time Pell grant recipients	Undergraduate ₆ part-time Non- Pell grant recipients	G f r€
Number of Students How many students were enrolled?	Number	Number	Number	Number	Nu
	2,231	2,763	2,107	6,315	O

	Undergraduate ₆ full-time ₈ Pell grant recipients ₉	Undergraduate ₆ full-time ₈ Non- Pell grant recipients ₁₀	Undergraduate ₆ part-time Pell grant recipients	Undergraduate ₆ part-time Non- Pell grant recipients	G f r€
(unduplicated count for the reporting period)					
Number of HEERF Student Recipients - Emergency Grants to Students (unduplicated) How many students received HEERF emergency financial aid grants? (unduplicated across all HEERF sections)	Number	Number	Number	Number	Nu
	629	419	505	559	O
HEERF (a)(1) Student Aid Portion Amount Disbursed What was the amount disbursed directly to students as Emergency Financial Aid Grants?	Amount	Amount	Amount	Amount	Am
	\$ 902,541.42	\$ 66,051.61	\$ 624,017.05	\$ 124,711.59	\$(
HEERF (a)(1) Student Aid Portion Amount Disbursed What was the	Amount	Amount	Amount	Amount	Am
	\$253,409.32	\$ 156,793.01	\$ 120,709.29	\$ 97,250.34	\$(

	Undergraduate ₆ full-time ₈ Pell grant recipients ₉	Undergraduate ₆ full-time ₈ Non- Pell grant recipients ₁₀	Undergraduate ₆ part-time Pell grant recipients	Undergraduate ₆ part-time Non- Pell grant recipients	G f r€
amount of Emergency Financial Aid Grants applied to satisfy student's outstanding account balance upon receiving affirmative written consent from students to do so? If funds were not used for this purpose, report \$0. Include only amounts that benefited students who directly received Emergency Financial Aid Grants.					
HEERF (a)(1) Institutional Portion Amount Disbursed What was the amount disbursed directly to students as Emergency	Amount \$ 0.00	Amount \$ 0.00	Amount \$ 0.00	Amount \$ 0.00	Am \$ C

	Undergraduate ₆ full-time ₈ Pell grant recipients ₉	Undergraduate ₆ full-time ₈ Non- Pell grant recipients ₁₀	Undergraduate ₆ part-time Pell grant recipients	Undergraduate ₆ part-time Non- Pell grant recipients	G f r€
Financial Aid Grants?					
HEERF (a)(1) Institutional Portion Amount Disbursed What was the amount of Emergency Financial Aid Grants applied to satisfy student's outstanding account balances upon receiving affirmative written consent from students to do so? If funds were not used for this purpose, report \$0. Include only amounts that benefited students who directly received Emergency Financial Aid Grants. If funds were used to discharge		Amount \$ 58,531.60	Amount \$ 55,780.34	Amount \$80,893.54	Am \$(

	Undergraduate ₆ full-time ₈ Pell grant recipients ₉	Undergraduate ₆ full-time ₈ Non- Pell grant recipients ₁₀	Undergraduate ₆ part-time Pell grant recipients	Undergraduate ₆ part-time Non- Pell grant recipients	G f r€
account balances					
as lost revenue					
using institutional					
funds without					
affirmative written					
consent, do not					
report here, report					
in 9b as unpaid					
student accounts					
receivable or other					
student account					
debts.					

⁶For students in both undergraduate and graduate categories, classify as a graduate student.

Emergency Grants - (a)(2), (a)(3), and (a)(4) Funds

- 8) What percentage of students received emergency grants and how much did students receive in emergency grants by fund type and student type?

 Note: Institutions must provide complete answers to each question.
- a) Complete the following table:

When IPEDS definitions apply (categories labeled with "(IPEDS categories)" in the form), use the same category for each student that is used to report to IPEDS. For the second and third annual HEERF reports (reporting on calendar years 2021 and 2022 in early 2022 and early 2023 respectively), if a student is not reported to IPEDS, for example because they are not enrolled for credit in courses that could lead to an award, then report that student under "Students not categorized in IPEDS." In the fourth, and fifth annual HEERF reports "Students not categorized in IPEDS" will no longer be an option in the form and institutions will need to track all of their students (regardless of if they would be included in IPEDS enrollment counts) and categorize them using the IPEDS classification methodology

Emergency Financial Aid Grants Awarded to Students: Report only disbursements related to Emergency Financial Aid Grants including using those grants to satisfy outstanding accounts.

⁷Students that are not considered undergraduate or graduate students, for example, non-credit students.

⁸For students who had multiple enrollment intensities, classify as full-time.

⁹Designate the student as a Pell grant recipient if the student was a Pell grant recipient at any time within the applicable reporting period.

¹⁰Includes non-FAFSA filers.

Any disbursements unrelated to Emergency Financial Aid Grants should not be included in the reported expenditures

	Undergraduate ₆ full-time ₈ Pell grant recipients ₉	Undergraduate ₆ full-time ₈ Non- Pell grant recipients ₁₀	Undergraduate ₆ part-time Pell grant recipients	Undergraduate ₆ part-time Non- Pell grant recipients	Grad full-t recipi
HEERF (a)(2) Amount Disbursed (HBCUs, TCCUs, MSIs, and SIP) What was the amount disbursed directly to students as Emergency Financial Aid Grants? If funds were not used for this purpose, report \$0.	Amount \$ 0.00	Amount \$ 0.00	Amount \$ 0.00	Amount \$ 0.00	Amount \$ 0.00
HEERF (a)(2) Amount Disbursed (HBCUs, TCCUs, MSIs, and SIP) What was the amount of Emergency Financial Aid Grants applied to satisfy student's outstanding account balances	Amount \$ 0.00	Amount \$ 0.00	Amount \$ 0.00	Amount \$ 0.00	Amount \$ 0.00

	Undergraduate ₆ full-time ₈ Pell grant recipients ₉	Undergraduate ₆ full-time ₈ Non- Pell grant recipients ₁₀	Undergraduate ₆ part-time Pell grant recipients	Undergraduate ₆ part-time Non- Pell grant recipients	Grad full- recip
upon					
receiving					
affirmative					
written					
consent					
from					
students to					
do so? If					
funds were					
not used					
for this					
purpose,					
report \$0.					
Include					
only					
amounts					
that					
benefited					
students					
who					
directly					
received					
Emergency					
Financial					
Aid Grants.					
If funds were					
used to					
discharge					
account					
balances as lost					
revenue using					
institutional					
funds without					
affirmative					
written consent,					
do not report					
here, report in 9b					
as unpaid					
student accounts					
receivable or					

	Undergraduate ₆ full-time ₈ Pell grant recipients ₉	Undergraduate ₆ full-time ₈ Non- Pell grant recipients ₁₀	Undergraduate ₆ part-time Pell grant recipients	Undergraduate ₆ part-time Non- Pell grant recipients	Gradı full-t recipi
other student account debts.					

 $^{^6\}mathrm{For}$ students in both undergraduate and graduate categories, classify as a graduate student.

Emergency Grants - Min/Max, Calculated Totals, and Averages

Emergency Grants - Title IV

- What percentage of students received emergency grants and how much did students receive in emergency grants by fund type and student type?

 Note: Institutions must provide complete answers to each question.
 - b) Among the students enrolled in your institution, how many were NOT Title IV eligible throughout their enrollment during the reporting period?

 Enrolled Students Not Eligible 211

Based on the Department's Final Regulations issued on May 14, 2021 (86 FR 26608, available at https://www.federalregister.gov/d/2021-10190), students are not required to be eligible for Title IV student financial aid in order to receive HEERF emergency financial aid grants. Title IV eligibility for this question is based on the number of students for whom the institution has received an Institutional Student Information Record (ISIR) plus the number of students who completed any alternative form developed by the institution. In reporting these data, students should be classified as Title IV eligible if they were determined to be Title IV eligible at any point during the reporting period.

The percentage of students enrolled in your institution who were NOT Title IV eligible throughout their enrollment during the reporting period is Percentage of Enrolled Students Not Eligible 1.57%

 $^{^{7}}$ Students that are not considered undergraduate or graduate students, for example, non-credit students.

 $^{^8}$ For students who had multiple enrollment intensities, classify as full-time.

⁹Designate the student as a Pell grant recipient if the student was a Pell grant recipient at any time within the applicable reporting period.

¹⁰Includes non-FAFSA filers.

¹³Do NOT include funds from the Institutional Resilience and Expanded Postsecondary Opportunity (IREPO) funds as part of this annual performance report.

- c) Among students who received emergency financial aid grants, how many were NOT Title IV eligible throughout their enrollment during the reporting period?

 Students Not Eligible Who Received Grants
 31
 - i) The percentage of students who received emergency financial aid grants who were not Title IV eligible throughout their enrollment during the reporting period is

Percentage of Students Not Eligible Who Received Grants 1.47%

Emergency Grants - Race/Ethnicity

- ^
- What percentage of students received emergency grants and how much did students receive in emergency grants by fund type and student type?

 Note: Institutions must provide complete answers to each question.
 - d) What number of students were enrolled, what number received emergency grants, and how much grant aid did the students receive by IPEDS race/ethnicity categories?

Race/Ethnicity (IPEDS categories)	Enrolled student count (unduplicated)	Number of students who received at least one Emergency Financial Aid Grant (unduplicated)	What was the total amount of Emergency Financial Aid Grants disbursed to students through all HEERF funds?	Average HEERF Amount Awarded
American Indian or Alaska Native	Count	Number	Amount	Amount
	78	7	\$ 11,013.C	\$1,573.25
Asian	Count	Number	Amount	Amount
	343	42	\$42,371.3	\$1,008.84

Black or African	Count 2,390	Number	Amount	Amount
American		519	\$ 597,446	\$1,151.15
Hispanic/Latino	Count	Number	Amount	Amount
	1,291	172	\$ 210,441	\$1,223.5(
Native Hawaiian or Other Pacific Islander	Count 35	Number 2	Amount \$ 2,567.74	Amount \$1,283.87
White	Count	Number	Amount	Amount
	7,902	1,127	\$ 122,821	\$108.98
Two or more races	Count	Number	Amount	Amount
	230	42	\$46,639.8	\$1,110.47
Race/ethnicity unknown	Count	Number	Amount	Amount
	715	119	\$ 142,601	\$1,198.33
Nonresident alien	Count	Number	Amount	Amount
	432	82	\$ 63,581.2	\$775.38
Students not categorized in IPEDS	Count 0	Number O	Amount \$0.00	Amount

Emergency Grants - Gender and Age

8) What percentage of students received emergency grants and how much did students receive in emergency grants by fund type and student type?

 $\textbf{Note:} \ Institutions \ must \ provide \ complete \ answers \ to \ each \ question.$

e) What number of students were enrolled, what number received emergency grants, and how much grant aid did the students receive by IPEDS gender categories?

Gender/Age (IPEDS categories)	Enrolled student count (unduplicated)	Number of students who received at least one Emergency Financial Aid Grant (unduplicated)	What was the total amount of grants disbursed to students through all HEERF funds?	Average HEERF Amount Awarded
Men	Count	Number	Amount	Amount
	4,681	466	\$ 469,687	\$1,007.91
Women	Count	Number	Amount	Amount
	8,735	1,646	\$ 1,875,79	\$1,139.61
Students not categorized in IPEDS	Count O	Number O	Amount \$ 0.00	٨ ـــــــــــــــــــــــــــــ

What number of students were enrolled, what number received emergency grants and how much grant aid did the students receive by IPEDS age categories?

Institutions should follow IPEDS Fall enrollment guidelines (https://nces.ed.gov/ipeds/use-the-data/survey-components/8/fall-enrollment) for when to capture a student's age. For example, institutions operating on a traditional academic year calendar (semester, trimester, quarter, or 4-1-4) report Fall enrollment as of the institution's official fall reporting date or October 15. Institutions operating on a calendar that differs by program or that enrolls students on a continuous basis (referred to as program reporters) report Fall enrollment as students enrolled any time during the period August 1 and October 31.

Ages 25 and older	Count	Number	Amount	Amount
	5,439	1,123	\$ 1,325,28	\$1,180.13
Ages 24 and younger	Count	Number	Amount	Amount
	7,977	989	\$ 1,020,20	\$1,031.55
Age not available in administrative records (e.g.,	Count O	Number O	Amount \$ 0.00	Amount

IPEDS,	FAFSA,
etc.)	

Institutional Expenditures

- 9) Institutional expenditures
 - a) Provide the total amount of HEERF funds expended during the reporting period on each of the following categories:

Providing additional Emergency Financial Aid Grants to students.

Amount in (a)(1) institutional d... \$0.00

Amount in (a)(2) dollars, if appli...

Amount in (a)(3) dollars, if appli...

\$0.00 \$0.00

Explanatory Notes

N/A

Using Emergency Financial Aid Grants to cover student outstanding account balances for costs such as debt forgiveness, room, board, tuition, or fees.

Amount in (a)(1) institutional d... \$200,313.47

Amount in (a)(2) dollars, if appli... \$0.00

Amount in (a)(3) dollars, if appli... \$0.00

Explanatory Notes

Student debt forgiveness

Indirect cost recovery/facilities and administrative costs charged on the grants.

Amount in (a)(1) institutional d... \$ 514,799.59

Amount in (a)(2) dollars, if appli...

Amount in (a)(3) dollars, if appli... \$ 0.00

9.59 \$0.00 \$0

Explanatory Notes

Indirect cost recovery/admin costs

Covering the cost of providing additional technology hardware to students, such as laptops or tablets, or covering the added cost of technology fees.

Amount in (a)(1) institutional d... Amount in (a)(2) dollars, if appli... Amount in (a)(3) dollars, if appli... \$ 186,944.83 \$0.00 \$0.00 **Explanatory Notes** Laptops and technology purchased for students to enable remote learning. Providing or subsidizing the costs of high-speed internet to students or faculty to transition to an online environment. Amount in (a)(1) institutional d... Amount in (a)(2) dollars, if appli... Amount in (a)(3) dollars, if appli... \$0.00 \$0.00 \$0.00 **Explanatory Notes** N/A Subsidizing off-campus housing costs due to dormitory closures or decisions to limit housing to one student per room; subsidizing housing costs to reduce housing density; paying for hotels or other off-campus housing for students who need to be isolated; paying travel expenses for students who need to leave campus early due to coronavirus infections or campus interruptions. Amount in (a)(1) institutional d... Amount in (a)(2) dollars, if appli... Amount in (a)(3) dollars, if appli... \$0.00 \$0.00 \$0.00 **Explanatory Notes** N/A Subsidizing food service to reduce density in eating facilities, to provide pre-packaged meals, or to add hours to food service operations to accommodate social distancing. Amount in (a)(1) institutional d... Amount in (a)(2) dollars, if appli... Amount in (a)(3) dollars, if appli... \$0.00 \$0.00 \$0.00 **Explanatory Notes** N/A

Costs related to operating additional class sections to enable social distancing, such as those for hiring more instructors and increasing campus hours of operations.

campus nours or operat	.10115.	
Amount in (a)(1) institutional d \$ 0.00	Amount in (a)(2) dollars, if appli \$ 0.00	Amount in (a)(3) dollars, if appli \$ 0.00
Explanatory Notes N/A		
The Consolidated Appropriations March 15, 2022, expanded the al HEERF (a)(2) programs (ALN 84.4 received HEERF (a)(2) grant funds renovations, or construction relate Before commencing any renovation (2) grant funds, grantees must rec	on, and Real Property Pract, 2022 (P.L. 117-103), signed in lowable uses of funds for IHEs that 125J; T84.425K; 84.425L; 84.425 anow may expend them on the acqued to preventing, preparing for, and ons, construction, or real property precive approval for the project from the soft construction, renovation, and the soft construction is soft construction.	nto law by President Biden on t received funds under the SM). Specifically, IHEs that uisition of real property, d responding to the coronavirus. projects supported by HEERF (a) the Department.
\$ 0.00		
supplies (such as labora number of students sha	enting additional instru- tory equipment or comp ring equipment or suppl vide time for disinfection	outers) to reduce the lies during a single
Amount in (a)(1) institutional d \$ 263,330.35	Amount in (a)(2) dollars, if appli \$ 0.00	Amount in (a)(3) dollars, if appli \$ 0.00
Explanatory Notes Equipment and barriers t	o allow for distancing	4
		"
	staff training in online in f who are providing trair ties.	
Amount in (a)(1) institutional d \$ 0.00	Amount in (a)(2) dollars, if appli \$ 0.00	Amount in (a)(3) dollars, if appli \$ 0.00
Explanatory Notes N/A		

Purchasing, leasing, or renting additional equipment or software to enable distance learning, or upgrading campus wi-fi access or extending open networks to parking lots or public spaces, etc.

Amount in (a)(1) institutional d... Amount in (a)(2) dollars, if appli... Amount in (a)(3) dollars, if appli... \$771,099.27 \$0.00 \$0.00

Explanatory Notes

Additional equipment and software for distance learning, upgrading campus wi-fi, etc.

Implementing evidence-based practices to monitor and suppress coronavirus in accordance with public health guidelines.

Include campus safety and operations activities here. To the extent that campus safety and operations were not evidence-based, describe those activities in the explanatory notes field.

Amount in (a)(1) institutional d... Amount in (a)(2) dollars, if appli... Amount in (a)(3) dollars, if appli... \$ 0.00Explanatory Notes

N/A

Conducting direct outreach to financial aid applicants about the opportunity to receive a financial aid adjustment due to the recent unemployment of a family member or independent student, or other circumstances, described in section 479A of the Higher Education Act of 1965.

Amount in (a)(1) institutional d...
\$ 0.00

Amount in (a)(2) dollars, if appli...
\$ 0.00

Amount in (a)(3) dollars, if appli...
\$ 0.00

Replacing lost revenue from all sources.

Please see the Department's HEERF Lost Revenue FAQs (March 19, 2021) for more information regarding what may be appropriately included in an estimate of lost revenue.

 $\begin{array}{lll} \mbox{Amount in (a)(1) institutional d...} & \mbox{Amount in (a)(2) dollars, if appli...} & \mbox{Amount in (a)(3) dollars, if appli...} \\ \$\,3,119,239.80 & \$\,962,434.00 & \$\,0.00 \end{array}$

Explanatory Notes

Lost revenue due to enrollment decline as a result of the pandemic.

Other Uses of (a)(1) Institutional Portion funds.

Amount in (a)(1) institutional d... \$5,872,070.32

Explanatory Notes

Social distancing, enhanced cleaning, PPE, remote readiness, administration costs, barrier installation

Other uses of (a)(2) or (a)(3) funds, if applicable.

Amount in (a)(2) dollars, if appli... \$ 0.00

Amount in (a)(3) dollars, if appli... \$0.00

Explanatory Notes

N/A

Annual Institutional Expenditures for each Program

Amount in (a)(1) institutional d... \$10,927,797.63

Amount in (a)(2) dollars, if appli... \$962,434.00

Amount in (a)(3) dollars, if appli...

\$0.00

Total of Institutional Annual Expenditures

Amount in all institutional dollars \$11,890,231.63

Lost Revenue

b) Estimate how much of the lost revenue reported above came from revenue lost from each of the following sources:

These categories are the categories described in Question 3 of the HEERF Lost Revenue FAQs (March 19, 2021, available at https://www2.ed.gov/about/offices/list/ope/heerflostrevenuefaqs.pdf).

Academic Resources Unpaid student accounts

Room and board

Enrollment declines, including

Supported research

Estimated Amount \$ 0.00

receivable or other student account debts (including tuition, fees, and institutional charges)

Estimated Amount

\$0.00

Estimated Amount \$ 0.00

reduced tuition, fees, and institutional charges Estimated Amount \$ 3,919,879.99 Estimated Amount \$ 0.00

Summer terms and camps

Estimated Amount \$ 0.00

Auxiliary services sources

Estimated Amount \$53,568.31

Cancelled ancillary events

Estimated Amount \$ 0.00

Disruption of food service

Estimated Amount \$ 0.00

Dormitory services

Estimated Amount \$ 0.00

Childcare services

Estimated Amount \$ 0.00

Use of facilities or venues, including external events such as weddings, receptions, or conferences (other than

facilities associated with sectarian instruction or religious worship)

Estimated Amount \$ 0.00

Bookstore revenue

Estimated Amount \$ 108,225.50

Parking revenue

Estimated Amount \$ 0.00

Lease revenue

Estimated Amount \$ 0.00

Royalties

Estimated Amount \$ 0.00

Other operating revenue

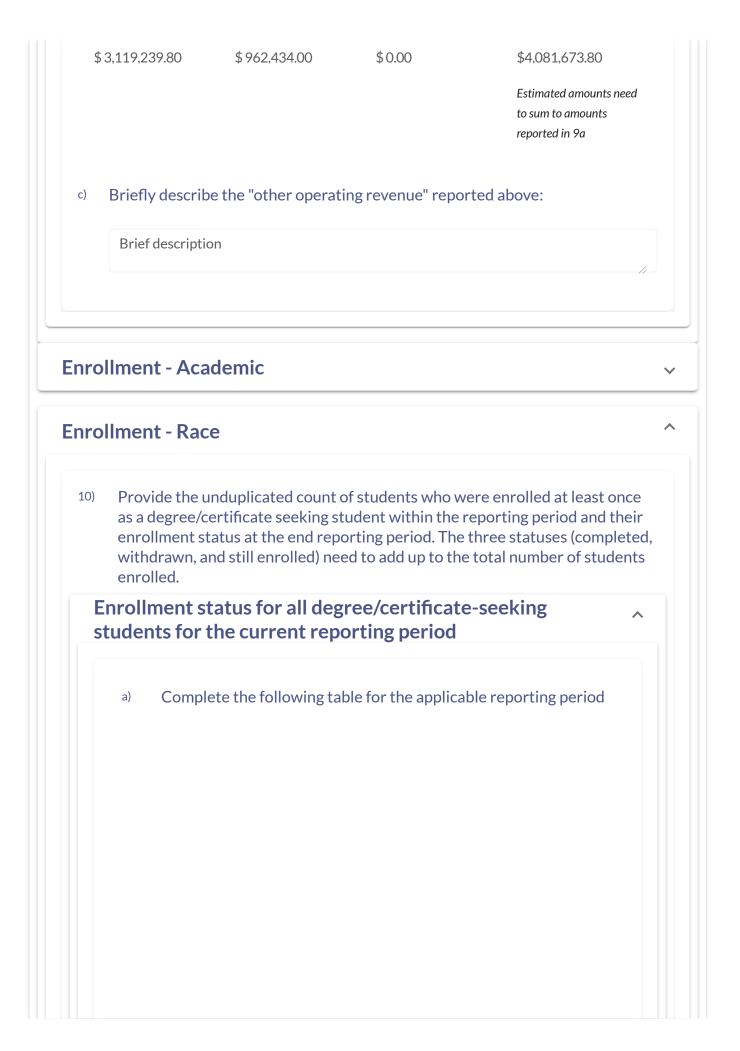
Estimated Amount \$ 0.00

Total (a)(1) lost revenue funds

Total (a)(2) lost revenue funds

Total (a)(3) lost revenue funds

TOTAL LOST REVENUE HEERF



	Number of degree/certificate seeking students	Number of degree/certificate seeking students who completed a program at your institution during the reporting period	Number of degree/certif seeking stud who did no complete dute the report period but vostill enrolle your instituties, last enrollmer record at the of the report period is nowithdraw record at the of the report period is nowithdraw record at the of the report period is nowithdraw record at the of the report period is nowithdraw record at the of the report period is nowithdraw record at the of the report period is nowithdraw record at the of the report period is now the period
Race/ethnicity (IPEDS categories) AMERICAN INDIAN OR ALASKA NATIVE	Number	Number	Number
	78	12	45
Race/ethnicity (IPEDS categories) ASIAN	Number	Number	Number
	343	45	202
Race/ethnicity (IPEDS categories) BLACK OR AFRICAN AMERICAN	Number	Number	Number
	2,390	325	1,499
Race/ethnicity (IPEDS categories) HISPANIC/LATINO	Number	Number	Number
	1,291	165	752
Race/ethnicity (IPEDS categories) NATIVE HAWAIIAN OR OTHER PACIFIC ISLANDER	Number	Number	Number
	35	4	23
Race/ethnicity (IPEDS categories)	Number	Number	Number
	7,902	1,188	4,575

	WHITE			
	Race/ethnicity (IPEDS categories) TWO OR MORE RACES	Number 230	Number 39	Number 129
	Race/ethnicity (IPEDS categories) RACE/ETHNICITY UNKNOWN	Number 715	Number 121	Number 377
	Race/ethnicity (IPEDS categories) NONRESIDENT ALIEN	Number 432	Number 43	Number 256
nro	Ilment - Gender/Age			
TEI	Positions			
	Positions editor Approval			
				tor to offer
12)	editor Approval Did your institution receive	e start of the natio Yes		tor to offer

d)	Are you accredited by an agency that does not have distance education	Yes	No	
	within its scope of recognition and therefore relied on COVID-19 flexibilities to offer distance education?			

Website Policies | API Documentation | Glossary | About the Data | Grantee Help | Data Download ED.gov